# BOLD BRIDGESTONE

Sportster by Rockford




- Fan-cooled engine
- Rotary-type transmission —
   3-speed foot shift
- Lowest center of gravity

- Largest capacity fuel tank
- Rugged all-steel unitized frame
- Shock-mounted engine, handle bars,
   & fuel tank


THE NEW STANDARD OF EXCELLENCE

## BRIDGESTONE Sportster by Rockford


### Check the exclusive features that make the Bridgestone 7 Sportster the quality & performance standout in the 50cc class




POWERFUL FAN-COOLED 50cc ENGINE. Precision-built, 2-stroke engine develops 4.2 HP at only 7000 RPM for plenty of power. Exclusive flywheel fan design keeps engine temperatures down, improves performance. lengthens engine



CONSTANT MESH ROTARY TRANS-MISSION. The rugged, 3-speed rotary transmission instantly transmits power to drive sprocket. Shifting up or down is fast and positive. Speedometer face is equipped with a neutral gear indicator light.




SHOCK MOUNTING ELIMINATES VIB-RATION. Smo-o-o-oth is the word fo, the Bridgestone 7 Sportster. Vibration is virtually eliminated by mounting the engine, handlebars, and fuel tank in LIVE rubber.



RUGGED UNITIZED FRAME. All-steel, weldedbox frame for extra rigidity and trouble-free long life. Frame is made to take it without adding excess weight. Another example of Bridgestone customengineered quality.



TOP QUALITY TIRES. All Bridgestone 7
Sportsters are equipped with famous
Bridgestone tires — standard equipment
on premium quality motorcycles. Top
performance and long wear are assured.



EXTRA CAPACITY FUEL TANK. The fuel tank on the Bridgestone 7 Sportster is the largest in its class. You get up to 400 miles cruising range on one filling. Tank straddles frame for low center gravity.

#### SPECIFICATIONS:

#### STANDARD EQUIPMENT

Shock Absorbers — Front and Rear

Internal Expanding Brakes — Front and Rear Multiple Beam Headlight
Built-in Electric Horn
Key Lock Ignition Switch
Tail Light
Brake Light
Full Lift Safety Stand
Complete Tool Kit
Rear Seat Foot Rests
Side Mounted Kick Starter
Chrome Trim
Built-in Speedometer
Odometer
3-speed Constant Mesh Transmission —
Foot Operated
2-passenger Seat — Foam Rubber

Neutral Gear Indicating Light
High Efficiency Chrome Muffler
Directional Signals
Fully Enclosed Chain
Twin Rear View Mirrors
Chrome Fuel Tank
Finned Brake Drums
4-ply Tires — 2.25-17, Front and Rear

#### **ENGINE FEATURES**

Engine — 2-stroke, Forced Air Cooled, Single Cylinder Displacement — 50 CC Bore and Stroke — 1.57" x 1.55 Clutch — Wet Multiple Disk Compression Ratio — 6.5:1 Horsepower — 4.2 @ 7000 Maximum Speed — 45 MPH Fuel Consumption — Over 200 MPG
Ignition — Magneto, Standard; Battery, Deluxe
Starting — Manual (Electric on Deluxe)
Electrical System — 6 Volt, Standard;
12 Volt, Deluxe

#### PERFORMANCE

Turning Radius — 70" Climbing Ability — 1:4 Maximum Speed — 45 MPH

#### DIMENSIONS AND WEIGHT

Length — 70"
Width — 24.8"
Height — 35.2"
Wheelbase — 45.7"
Unladen Weight — 149.6 lbs.
Shipping Weight — 205 lbs.

Model C207 equipped with electric starter — Model C206 equipped with kick starter